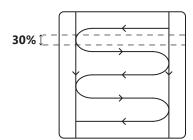
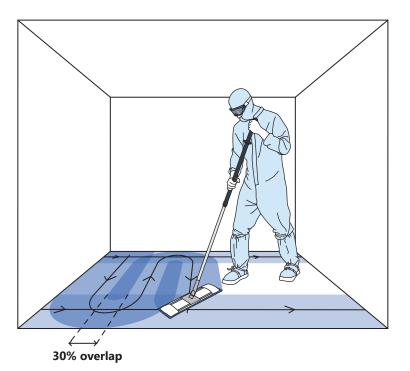


HOW TO MOP A CLEANROOM

The s-curve method

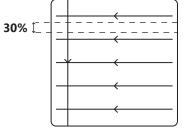
- Mop the two edges either side of your cleanroom area.
- To reduce contamination, avoid stepping on any cleaned areas.
- Mop across your cleanroom area using an s-shape. Keep lines as neat as possible.
- Overlap paths by 30%.





The place and pull method

- Place your mop at the edge of your cleanroom area and mop across a straight line.
- Repeat the straight lines, ensurring paths overlap by 30%.
- To reduce contamination, avoid stepping on any cleaned areas.
- Finally mop along the edge of the room.





For more information about our range of mops, please contact us:

W: www.micronclean.co.uk Micronclean, Skegness, T: +44 (0)1754 767377 Lincolnshire, UK, PE25 3AX E: SalesEnquiries@micronclean.co.uk

